

# **VF-2300 Vortex Flow Sensor**

#### **OUTLINE**

The VF-2300 Flow Sensor is an improved version of well-received VF-2000 and expands the flow range to 250L/min. The VF-2300 Flow Sensor offers a cost-effective instrument for the measurement of liquid flow.

A simple and compact design makes the VF-2300 a good choice for the measurement of water, pure water, cooling water.

Current output model, Pulse output model and Display model with current / alarm outputs are available. Fitting is selectable from various types according to use.



- □ Simple and Compact Design
  - The VF-2300 Flow Sensor is assembled with a few pieces of components. The sensor body and Shedder bar (vortex generator) are molded as one component. This design approach has reduced the cost as well as the size and weight of the flowmeter. Sensor body is made of PPS (Polyphenylene sulfide) and is designed to eliminate deposits.
- No Maintenance Cost Since the VF-2300 has no moving parts, no maintenance is needed.
- ☐ Low Pressure Loss A combination of straight flow path and Shedder bar gives a lower pressure loss. (27kPa at 200L/min)
- □ Various fittings are lined-up In addition to Taper Pipe Threads (R), TS socket, Flange (JIS 10K), Taper Pipe Threads (Rc) are available.
- ☐ Display Model with Current and Alarm Output 3-digit LED display for flow rate, current output and alarm outputs (2-point) are provided in compact design.
- □ CE Marking The VF-2300 meets the EC directive for CE mark.

#### **OPERATING PRINCIPLE**

A bluff body or Shedder bar in the flow generates a street of vortices downstream. The VF-2300 Flow Sensor measures the flow rate by counting the number of vortices with a piezoelectric sensor.





# **SPECIFICATIONS**

		Model					
Specifications	3	Current Output Model	Display/Current output Model				
		VF-2316	VF-2336				
Measurable Fluid		Pure water, Water, Low viscosity chemical liquid					
Flow Range *1		25 to 250 L/min					
Accuracy		±3°	±3%F.S. (1digit)				
(Additinal Error for LED display)*1		±37	±3761.3. (Taigit)				
Repeatability		±0.5%F.S					
Fluid Pressure		Body : 1MPa Max.*2					
Fluid Temperature							
Ambient Temp	perature	0 to	0 to 50°C [Refer to Figure 2]				
Ambient Humidity		5 to 90%RH					
Operating Vol	ltage						
Rated Power		1W	2W				
Display	Flow		3-digit LED				
Бізріау	Alarm		2 LED				
Display Resolution			-	1L/min			
		Current output	Unscaled pulse output	Current output			
		4~20mA DC (3-wire)	Open collector	4~20mA DC (3-wire)			
		Load :	Max. 10mA/30V DC	Load : 0~250 ohms at 12V D			
		0~250 ohms at 12V DC	Pulse duty factor ; approx 50%	250~600 ohms at 24V D			
		250~600 ohms at 24V DC	Output frequency at 100% flow*1	[Refer to Figure 3]			
Output		[Refer to Figure 3]	Damping Time Constant				
		Damping Time Constant	1sec (63% Response)				
		1sec (63% Response)	Alarm output (2-point) Open collector,				
				Max. 80mA/30V DC Hysterisis ;			
				equal to display resolution			
			0.2mm <sup>2</sup> X5C (AWG24), 3m,				
Cable		0.2mm <sub>2</sub> X 3C (AWG24), 3m, Ou	Outside diameter 4.5mm				
Cubic		(Soldered	(Soldered end finish)				
	Body	14	175g				
Mass	Cable	7	90g				
Enclosure Classification		IP64					
Min. Straight Pipe Run		Upstream 10D, Downstream 5D (D: Normal Pipe Size)					
Process		Taper pipe Thread (R1 1/4), TS socket Fitting (Nominal diameter 30mm) attached,					
Connection		32A JIS10K FF Flange fittings attached or Taper Pipe Threads fitting (Rc1 1/4) attached					
Body Materials	Body		PPS (Polyphenylene sulfide)	- ,			
	Sensor		Piezoelectric element molded with PPS				
	O-ring	Fluorine rubber (	FKM) or Etylene propylene rubber (	propylene rubber (EPDM)			
	Cover	,	Poly-butylene trephthalate (PBT)	te (PBT)			
	Cable sheath	Heat-resistant PVC					
Fitting	Fitting	PVC					
Materials	O-ring	Fluorine rubber (FKM) or Etylene propylene rubber (EPDM)					

<sup>\*1</sup> Conditions for caribration

2 TOKYO KEISO CO., LTD. TG-EM128E-0

Fluid : Water, Fluid temperature : 20°C, Ambient temperature : 23°C, Supply voltage : 24V DC

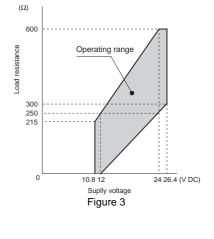
<sup>\*2</sup> Specifications of pressure and temperature may change depending on specification of fitting.

# Fluid and Ambient Temperature (Only for Display type VF-2336)

# Operating range Operating range Operating range Operating range Operating range Operating range Operating range

# Fluid Pressure and Temperature

Fitting material: PVC



Load Resistance Range (VF-2316, VF-2336)


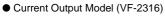
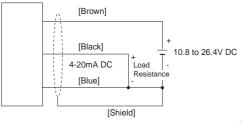


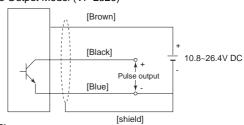
Figure 4

# **WIRING DIAGRAM**



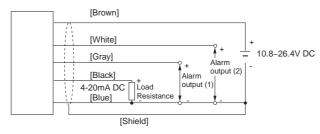


# ● Pulse Output Model (VF-2326)



3

Display / Current Output Model (VF-2336)

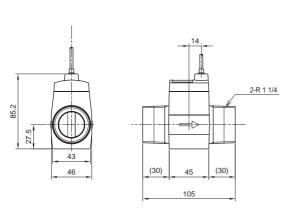


#### **MODEL CODE**

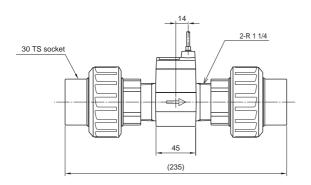
Model code							Description	
VF - 23			- 🗆			/ 🗆	Description	
Type/Output	1						Current output : 4-20mA DC(3-wire)	
	2						Pulse output : Open collector (Unscaled)	
							Display : Flow rate (3-digit LED), Alarm (2 LED)	
	3						Current output : 4-20mA DC (3-wire)	
							Alerm output : Open collector (2 points)	
Flow Range 6						25-250 L/min		
O-ring Material - F - E					Fluorine rubber (FKM)			
		-E				Etylene propylene rubber (EPDM)		
0				0			R1 1/4 Taper Pipe	
1							PVC / 30mm TS Socket fittings attached	
Process Connection 2 3 9 9					PVC / 32A JIS 10K FF Flange fitting attached			
					PVC / Rc1 1/4 Taper Pipe Threads			
					Others			
Flow Unit 1			1		L/min			
Option / 🗆				/ 🗆	Option Code			

# **OUTLINE DIMENSIONS**

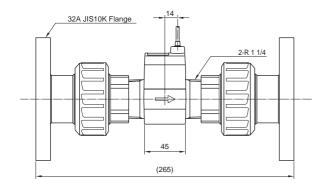
Current output / Pulse output Model



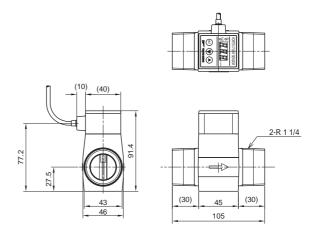
With 30mm TS socket fittings



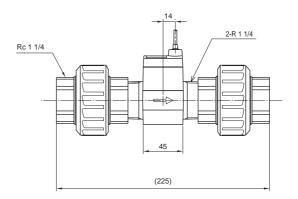
• With 32A JIS10K FF Flange fittings



#### Display / Current output type



● With Taper pipe thrad (Rc1/4) fittings



#### **ORDERING INSTRUCTIONS**

Specify the following when ordering:

- 1.Model code
- 2.Fluid name

\* Specification subject to change without notice.



 $e\text{-mail}: overseas.sales @tokyokeiso.co.jp \ ; URL: http://www.tokyokeiso.co.jp \\$ 



TG-EM128E-0